



ARRI and Innovative Dimmers have teamed up to create SkyLink: a two-part system that allows for wireless DMX and RDM communication to SkyPanels. The SkyLink Receiver and the SkyLink Base Station use LumenRadio for DMX/RDM communication and a WiFi chip in the Base Station allows for direct control from a DMX control application on a tablet or computer. Setting up a control network has never been easier.

The SkyLink Receiver plugs directly into the DMX port on the back of any SkyPanel and receives power from the USB port directly below the DMX. This compatibility allows for SkyLink to work with all SkyPanel models including the



S30, S60, and S120, offering a wireless solution for the entire SkyPanel family. The new SkyPanel S360 already has Wireless DMX built in and works seamlessly with the SkyLink products.

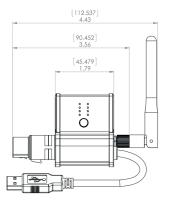
The real wireless magic happens in the SkyLink Base Station. Armed with two wireless chips, the SkyLink Base Station can communicate LumenRadio's CRMX and the international standard of WiFi. Therefore, a tablet or computer can communicate, via WiFi, to the SkyLink Base Station which can, in turn, communicate the reliable CRMX standard to the SkyLink Receiver on the SkyPanel. This communication chain supports new and simple ways of controlling one or many SkyPanels.

ARRI LED products have always included an excellent implementation of RDM (Remote Device Management) in addition to the DMX protocols. RDM allows for two-way communication with the fixture and enables the ability to change all settings on the lamp head remotely. The SkyLink system is fully RDM capable and allows for complete control over all aspects of the SkyPanel.

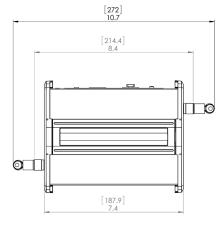
Order No.	Description	
L2.0016357	SkyLink Receiver	
L2.0016359	SkyLink Base Station - Edison	
L2.0016360	SkyLink Base Station - Schuko	
L2.0016361	SkyLink 3 Receiver Kit (w/ Base Station) - Edison	
L2.0016362	SkyLink 3 Receiver Kit (w/ Base Station) - Schuko	
L2.0016363	SkyLink 10 Receiver Kit (w/ Base Station) - Edison	
L2.0016364	SkyLink 10 Receiver Kit (w/ Base Station) - Schuko	

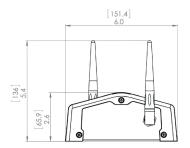












## **Technical Specifications**

SkyLink Receiver			
Wireless Communication	LumenRadio CRMX (DMX/RDM) Receiver		
Range	Up to 500 m / 1,640 ft		
Frequency Range	2,404 - 2,480 MHz		
Weight	0.1 kg / 0.22 lbs		
Protocols	DMX-512(A) and RDM ANSI E1.20		
Voltage Input	5 V DC		
Power Connection	Male USB-A		
Antenna Connection	RP-SMA Female		
Antenna Type	2dBi RP-SMA Antenna		
DMX Connection	XLR 5-Pin Female with 180° rotation		
Control	"Unlink" Button for disconnecting from CRMX network		
Remote Device Management (RDM)	DMX Setup and Standard RDM commands		
Housing Color	Blue/Silver		
Ambient Temperature Operation	-20 to +50° C (-4 to +122° F)		
Protection Class / IP Rating	III / IP20		
Certifications	CE, FCC		

SkyLink Base Station		
Wireless Communication	LumenRadio CRMX (DMX/RDM) Transmitter & WiFi	
Range	CRMX up to 500 m / 1,640 ft WiFi up to 75 m / 246 ft	
Frequency Range	2,402 - 2,480 MHz	
Protocols	DMX - 512(A), RDM ANSI E1.20, Art-Net, sACN	
DMX Connector	XLR 5-Pin Female	
DMX Universe Support	One Universe with 512 Channels	
Ethernet	EtherCON RJ45 Female	
Antenna Connector	Two RP-SMA Female	
Antenna Type	2x2 dBi RP-SMA Antenna	
Control	"Link" button for linking to CRMX devices Webpage interface for adjusting settings	
Power Supply Input Range	100 to 240 V ~, 50/60 Hz	
Power Supply Output Range	12 V DC	
Power Input Connection	2.1 x 5.5 DC Barrel Connector	
Device Input Voltage	12 V DC	
Weight	1.5 kg (3.3 lbs)	
Control	On-Board On/Off Switch	
Housing Color	Blue/Silver	
Ambient Temperature Operation	-20° to +50° C (-4 to 122° F)	
Protection Class / IP Rating	III / IP20	
Certifications	CE, FCC	

All specifications are nominal / typical values.

